BY500-100 THRU BY500-800

SOFT RECOVERY FAST SWITCHING PLASTIC RECTIFIER

Reverse Voltage - 100 to 800 Volts

Forward Current - 5.0 Amperes

FEATURES

- Plastic package has Underwriters Laboratory Flammability Classification 94V-0
- High surge current capability
- Fast switching for high efficiency
- High forward current operation at TL=45°C
- Construction utilizes void-free molded plastic technique
- Especially designed for applications such as switch mode power supplies, inverters, converters, TV scanning, Ultrasonic-systems, speed controlled DC motors, low RF interference and free wheeling diode circuits
- High temperature soldering guaranteed: 250°C/10 seconds, 0.375" (9.5mm) lead length, 5 lbs. (2.3kg) tension

MECHANICAL DATA

Case: JEDEC DO-201AD molded plastic body **Terminals:** Plated axial leads, solderable per MIL-STD-750, Method 2026 **Polarity:** Color band denotes cathode end

Mounting Position: Any

Weight: 0.04 ounce, 1.1 grams

MAXIMUM RATINGS AND ELECTRICAL CHARACTERISTICS

Ratings at 25°C ambient temperature unless otherwise specified

	SYMBOLS	BY500-100	BY500-200	BY500-400	BY500-600	BY500-800	UNITS
Maximum repetitive peak reverse voltage	Vrrm	100	200	400	600	800	Volts
Maximum RMS voltage	VRMS	70	140	280	420	560	Volts
Maximum DC blocking voltage	VDC	100	200	400	600	800	Volts
Maximum average forward rectified current 0.375" (9.5mm) lead length at TL=45°C	l(AV)	5.0					Amps
Peak forward surge current 10ms single half sine-wave superimposed on rated load at T _A =25°C	IFSM	200.0					Amps
Maximum repetitive peak forward surge	IFRM	10.0					Amps
Maximum instantaneous forward voltage at 5.0A	VF	1.35					Volts
Maximum DC reverse current T _A =25°C at rated DC blocking voltage T _A =100°C	IR	10.0 1.0					μA mA
Maximum reverse recovery time (NOTE 1)	trr	200.0					ns
Maximum reverse recovery current (NOTE 1)	IRM(REC)	2.0					Amps
Typical junction capacitance (NOTE 2)	CJ	28.0					pF
Typical thermal resistance (NOTE 3)	Røja	22.0					°C/W
Operating junction temperature range	TJ	-50 to +125					°C
Storage temperature range	TSTG	-50 to +150					°C

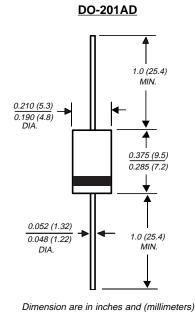
NOTES:

(1) Reverse recovery test conditions: IF=1.0A, VR=30V, di/dt=50A/ μ s, Irr=10%IRM

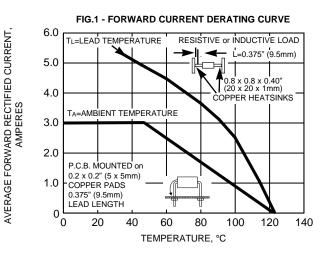
(2) Measured at 1.0 MHz and applied reverse voltage of 4.0 Volts

(3) Thermal resistance from junction to ambient at 0.375" (9.5mm) lead length with both leads to heat sink





RATINGS AND CHARACTERISTIC CURVES BY500-100 THRU BY500-800



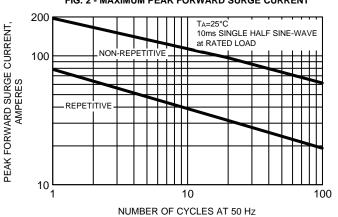


FIG. 2 - MAXIMUM PEAK FORWARD SURGE CURRENT



